
aluminun

products

Schüco AWS 90.SI+ | 31 PH Performance Triple-Pane Window



Schüco AWS 75.SI | 32 High Performance Triple-Pane Window



Schüco AWS 70.HI | 33 Best Value Double and Triple-Pane Windows



Schüco AWS 65 | 34 High Performance Double-Pane Window




Schüco ADS Doors | 35 Entry, Patio, Lift-Slide & Tilt-Slide Doors





Schüco Window AWS 90.SI+

Passive House Standard for Aluminum Window



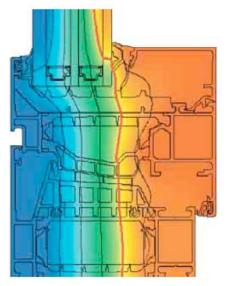
The Schüco AWS 90.SI+ aluminum window combines the benefits of aluminum with pioneering thermal insulation for sustainable architecture.

The Schüco AWS 90 SI+ window meets the demand for maximum thermal insulation previously restricted to uPVC and timber windows.

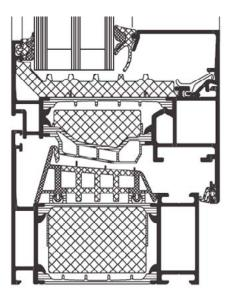
Combined with the concealed Schüco AvanTec hardware, sashes up to 350 lbs can be installed.

- Profile depth of 90 mm
- The maximum thermal insulation $\rm U_{f}$ value of 0.9 1.0 W/(m².K)
- Co-extruded center gasket with fins
- Optimized insulation zone with foam-filled insulating bars
- Available in a design with tilt-slide hardware
- Compatible with the Schüco ADS 90.SI door system





Isothermal flow in AWS 90.SI+




Section detail of AWS 90.SI+

Parameters		
Frame depth	90 mm 3.54 in	
Frame face width	117 mm 4.61 in	
Thermal insulation U _f	1.0 W/(m².K) 0.18 Btu/(hr.ft2.°F)	
Sound insulation $R_{_{\!W\!,P}}$	48 dB	

Schüco Window AWS 75.SI

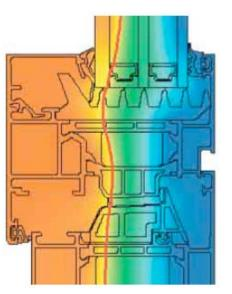
High Performance Triple-Pane Aluminum Window



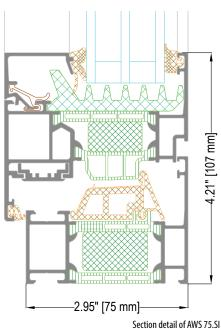
The Schüco AWS 75.SI aluminum window system combines the excellent thermal insulation properties of uPVC and timber windows with the unique advantages of aluminum: durability and stability, narrow face widths and a variety of designs - in large, transparent formats.

With a basic depth of just 75 mm, this window system offers excellent versatility and can easily be combined with the Schüco ADS door system.

- Outstanding thermal insulation for basic depth of 75 mm: U_r values from 0.9 to 1.6 W/ (m².K)
- Enlarged insulation zone with foam-filled insulating bars
- Optimized, co-extruded center gasket
- Innovative design of thermal insulation in glazing groove
- Wide range of profiles including the Schüco AWS 75 RL.SI design system
- Compatible with the Schüco ADS door series



Isothermal flow in AWS 75.SI



 Parameters

 Frame depth
 75 mm 2.95 in

 Frame face width
 117 mm 4.61 in

 Thermal insulation U_r
 1.3 W/(m².K) 0.22 Btu/(hr.ft2.°F)

 Sound insulation R_{WP}
 48 dB

Schüco Window AWS 70.HI

Best Value Double and Triple-Pane Windows



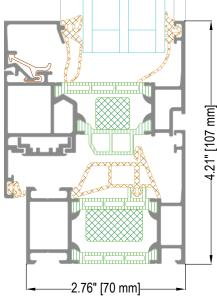
The Schüco AWS window systems with a basic depth of 70mm combine excellent thermal insulation with the unique advantages of aluminum: durability and stability, narrow face widths and a variety of designs.

In addition to the outward-opening solutions for easy-access window doors from the Schüco AWS 70.HI standard window series, there is a comprehensive range of options available with this basic depth, even for special design requirements.

- Excellent thermal insulation with a basic depth of 70 mm: U_f values of 1.6 W/(m².K) (face width 117 mm)
- Also available as outward-opening vent or as crank-operated, tilt-turn option for large, heavy units
- Compatible with the Schüco ADS door series

Schüco AWS 70.HI


Parameters		
Frame depth	70 mm 2.76 in	
Frame face width	117 mm 4.61 in	
Thermal insulation U _f	1.6 W/(m2.K) 0.27 Btu/(hr.ft2.°F)	
Sound insulation R _{w,p}	48 dB	



Section detail of AWS 70.HI

Schüco Window AWS 65

Affordable Double-Pane Performance



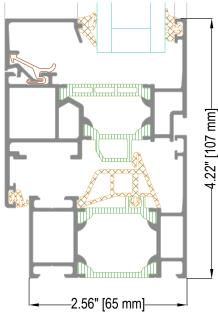
Schüco offers a high-performance, modern system with the Schüco AWS 65 window series. This system meets requirements for energy efficiency with a comprehensive range of profiles and carefully considered construction details.

Tailor-made solutions for inward and outwardopening windows are possible with the comprehensive Schüco AWS 65 standard window series.

- Improved thermal insulation with a basic depth of 65 mm: U_f values of 2.2 W/(m².K) (face width 117 mm)
- Available as flush-fitted or outward-opening vent
- Available as a block system (BS) and window façade (WF), including an outward-opening solution
- Compatible with the Schüco ADS door series

Schüco AWS 65

Parameters		
Frame depth	65 mm 2.56 in	
Frame face width	117 mm 4.61 in	
Thermal insulation U _f	2.2 W/(m².K) 0.38 Btu/(hr.ft2.°F)	
Sound insulation R _{w,p}	47 dB	



Section detail of AWS 65

schüco

Schüco Aluminum Doors

Entry, Patio and Sliding Door Systems



Schüco ADS Entry and Patio Doors

The Schüco ADS 70, 75 and 90 entry and patio door systems offer high quality solutions for both residential and commercial applications. They combine exceptional water-tightness, excellent sound reduction and burglar-resistance with extremely easy operation.

The doors are available in both single and double-sash French door configurations. The patio door sash and frame profiles utilize multipoint hardware architecture compatible with the Schüco AWS window systems, providing designers with consistent sightlines between windows and doors.



Schüco ASS 70.HI Lift-Slide Doors

ASS 70.HI is the top performing aluminum liftsliding system in the world. Capable of holding ultra large sashes, the profile can be used to create openings in excess of 50 ft.

The lift-slide rollers enable easy operation of doors weighing hundreds of pounds. The up and down motion of the sash enables the door to sit tight on its dual gaskets, keeping water and drafts at bay.

The door utilizes a profile with a wide thermal break, providing for exceptional energy performance.



Schüco Tilt-Slide Doors

Tilt-slide doors combine the benefits of slide and tilt-turn functions: the door units "float" on ballbearing rollers and are extremely easy to open and close. Unlike standard lift-slide doors, they also can be tilted.

Schüco tilt-slide aluminum doors are the most air-tight sliding doors on the market, suitable for Passive House applications. In addition, they offer the highest levels of noise reduction because of their excellent sealing qualities.

- Compatible with profiles up to Schüco AWS 90.SI+ (90 mm depth)
- Up to 250 kg vent weight
- Large vents up to 2,200 mm x 2,800 mm possible
- Excellent weather-tightness



Schüco AWS 90.SI+ Tilt-Slide Door



Schüco ADS 90.SI+ Entry Door



Schüco ASS 70.HI

Schüco ADS HD Commercial Doors

Heavy Duty Door Systems



Schüco ADS HD Commercial Doors

The Schüco ADS HD (Heavy Duty) door system is built to meet the requirements of large commercial projects and is optimized for continuous and maximum structural loading.

The ADS 90 system is capable of holding triplepane glass up to R-14, enabling the doors to achieve an overall U_d =0.17 Btu/(hr.ft².F°). This makes ADS 90 a unique option for designers seeking Passive House or Net-Zero performance.

The Schüco ADS HD (Heavy Duty) door system is ideal for entrance areas subject to heavy use. Fitted with barrel hinges, the system is tested to 1 million cycles and therefore meets the highest durability requirements.

The ADS door system is available with ADAcompliant thresholds, panic bar hardware, coordinated door closers, electronic multi-point locks, and handicap-accessible openers, making it the most versatile commercial door on the market.



Schüco Fingerprint Access System



Schüco Panic Hardware



Schüco Heavy-Duty Hardware

■ EUROPEAN ■ ARCHITECTURAL ScHüt SUPPLY

North American Distributor of Fine European Windows

310 School Street | Acton, MA 01720

2013 Copyright © European Architectural Supply, LLC All Rights Reserved. Schoto is an segisteed trademark of Schuco International KG Malkowin is an egisteed trademark of Maktowin s.r.o. Photos: Schuco International KG Photos: Schuco International KG Photos: Schuco International KG



BSONS

WWW.finewindows.com EUROPEAN ARCHITECTURAL SUPERVISED DELIVERY | INSTALLATION | TRAINING | SERVICE